

## **Reece Sink Packages**

The centre of a good kitchen

• PURE • NEPTUNE PLUS • HARMONY • IMPACT • SINKS





## Contents

# Neptune Plus inset sinks

Pure undermount sinks

2

6

Left hand drainer LHD

RHD

Right hand drainer

 $\mathbf{U}$ 

Inset sink

Key to symbols



Undermount sink



Minimum cabinet size in mm



Accessories fit sink model



The warranty on all Franke stainless steel sinks is 25 years and is guaranteed against any manufacturing defect.



**Harmony** undermount sinks

Impact inset sinks

As our policy is one of continual improvement, the manufacturers reserve the right to alter specifications without notice.



## Franke Pure













## Franke Pure Undermount Package

#### Pure PUX 110-18



Satin finish



Accessories available

Dimensions 210 x 450mm

Template

PUX 110-18



Bowl

Cut-out

Model

Included



180 x 420 x 180mm/12L

2 Remote waste

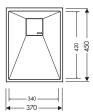


#### Pure PUX 110-34



Satin finish





Dimensions 370 x 450mm

340 x 420 x 180mm/22L

Cut-out Template Model PUX 110-34

1 4 Remote waste







Included





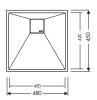


Pure PUX 110-45



Satin finish





Dimensions 480 x 450mm

Bowl 450 x 420 x 180mm/29L

Cut-out Template Model PUX 110-45



Included



1 4 Remote waste

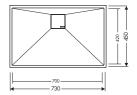


Pure PUX 110-70



Satin finish





Dimensions 730 x 450mm

700 x 420 x 180mm/44L Bowl

Cut-out Template Model PUX 110-70

Included







1 2 3 4 5

Always use the physical product measurements for cutouts as the manufacturer's template is a guide only and may differ from the actual product dimensions over time.





Strainer bowl SB 060





Rollamat









## Franke Neptune Plus











Food

Accessories available









Rollamat RM 44



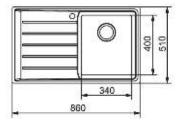
## Franke Neptune Plus

#### Neptune Plus NPX 611



Satin finish





Dimensions 860 x 510mm

Bowl 340 x 400 x 220mm/27L

**Cut-out** 840 x 490mm

Model NPX 611 LHD, NPX 611 RHD

Accessories available





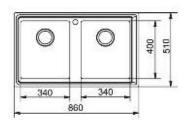


#### Neptune Plus NPX 620



Satin finish





Dimensions 860 x 510mm

**Bowl** 340 x 400 x 220mm (x2)/27L

 Cut-out
 840 x 490 mm

 Model
 NPX 620

Accessories available





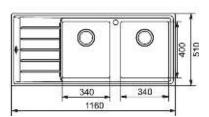


#### Neptune Plus NPX 621



Satin finish





**Dimensions** 1160 x 510mm

**Bowl** 340 x 400 x 220mm (x2)/27L

Cut-out 1140 x 490mm

Model NPX 621 LHD, NPX 621 RHD























## Franke Impact Package











Any Impact Sink Below

Drainer basket DB 840

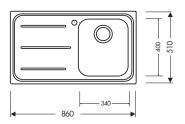
Chopping Board

Designer Wastes

#### Impact IMX 611







860 x 510mm Dimensions

340 x 400 x 225mm/27L Bowl Cut-out 840 x 490mm, cr = 20 IMX 611 LHD, IMX 611 RHD Model

Included

Accessories available

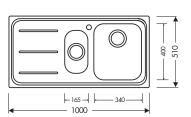




#### Impact IMX 651



Satin finish



Dimensions 1000 x 510mm

340 x 400 x 225mm/27L Bowl 165 x 306 x 165mm/7L

980 x 490mm, cr = 20 Cut-out IMX 651 LHD, IMX 651 RHD Model

Included

Accessories available

1 2 3 4





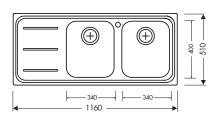




#### Impact IMX 621







1160 x 510mm Dimensions

Bowl 340 x 400 x 225mm/27L (x2) 1140 x 490mm, cr = 20 Cut-out Model IMX 621 LHD, IMX 621 RHD

Included









## Franke Harmony Single Bowl Undermounts











Drainer basket DB 448



Rollamat RM 42



Extension drainer DT 069

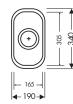


## Franke Harmony Single Bowl Undermounts

#### Harmony AMX 110-17







190 x 340mm Dimensions Bowl 165 x 305 x 130mm/7L Cut-out Template

AMX 110-17 Model

Accessories available

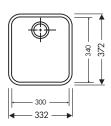
3



#### Harmony AMX 110-30



Satin finish



Dimensions 332 x 372mm

300 x 340 x 175mm/16L

Template Model AMX 110-30

Accessories available



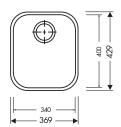




#### Harmony AMX 110-34







Dimensions 369 x 429mm

340 x 400 x 190mm/23L Bowl

Cut-out Template AMX 110-34 Model

Accessories available









Always use the physical product measurements for cut-outs as the manufacturer's template is a guide only and may differ from the actual product dimensions over time.



## Franke Harmony Inset/Undermount









#### Accessories available





2 Drainer basket DB 425



4 Extension drainer DT 125





## Franke Harmony Inset/Undermount Package Stainless steel inset or undermount sink











Harmony DRX 620

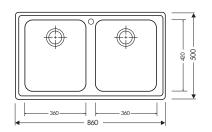
Chopping Board CB 523 Drainer Basket DB 425

Designer Wastes

#### Harmony DRX 620



Satin finish



Can be installed inset and undermount. Sink supplied with one 35mm tap hole.

Dimensions 860 x 500mm

Bowl 360 x 420 x 200mm/28L (x2) Cut-out Inset - 844 x 484mm, cr=20

Undermount use template

DRX 620 Model

Included

1 2

Accessories available

1 2 3 4



Always use the physical product measurements for cut-outs as the manufacturer's template is a guide only and may differ from the actual product dimensions over time.





As our policy is one of continual improvement, the manufacturers reserve the right to alter specifications without notice.



#### **Reece Product Quality Guarantee**

Franke sinks enjoy a 25 year product replacement warranty. For full warranty details visit www.reece.com.au/warranties

Visit any one of our 300 showrooms around Australia for all the latest products, concepts and inspiration to make your bathroom whatever you want it to be. And for the ultimate bathroom experience, go to one of our new bathroom life" stores where you will find the biggest range of leading Australian and international brands.

#### Call 1800 032 566 or visit www.reece.com.au for your nearest bathroom showroom.

Due to limitations in the printing process the colours in this brochure are a guide only. The manufacturer/distributor reserves the right to vary specifications or delete models from their range without prior notification. The manufacturer/distributor takes no responsibility for printing errors.

Franke sinks enjoy a 25 year product replacement warranty and 25 year parts and labour warranty - Domestic use only. See www.reece.com.au/warranties for more information.







KITCHEN SYSTEMS